


#### STORYTIME ADVENTURES

# BATHTIME

READONOVERDRIVE




READ HERE

READ HERE

How to Give Your Cat a Bath

IN FIVE EASY STEPS






READ HERE

READ ALONG
TO A
VIRTUAL

STORY HERE



READ

HERE

THERE'S A

READ HERE

### SING AND DANCE

Action Rhyme: "After My Bath"

After my bath...I try, try, try

dry dry (pretend to rub body with a towe)

To rub myself till I'm dry, dry, dry (pretend to rub body with a towel)

Hands to dry and fingers and toes (point to body parts)

Two wet legs and one shiny nose (point to body parts)

Just think how much less time it would take

If I were a dog and could shake, shake, shake! (shake whole body)

Action Rhyme: "Rub-A-Dub-Dub"

Rub-a-dub-dub, one child in the tub (hold up one finger)

Tell me what you see. (point to eyes)

One foot with toes, (point to body parts)

A hand, a nose,

As clean as they can be. (rub hands together)

Rub-a-dub-dub, one child in the tub (hold up one finger)

Tell me what you see. (point to eyes)

Leg, and arms (shake legs and arms)

So clean and warm,

Do they have a hug for me? (hug yourself)

"Elephants in the Bathtub"
One elephant in the bathtub
Going for a swim
Knock, knock (clap twice)
Splash, splash (slap knees twice)
Come on in! (motion with both hands to come in)
Five elephants in the bathtub
Going for a swim
Knock, knock (clap twice)
Splash, splash (slap knees twice)
It all fell in!(Splash!)



## FUN AND GAMES



CLICK EACH
PHOTO TO
TAKE YOU TO
THE LINK!





#### BATH TIME ACTIVITIES

GIVE YOUR CHILD TOYS OF DIFFERENT COLORS IN THE TUB.

PROVIDE THEM WITH A SPOON AND A BUCKET

HAVE THEM SEPARATE THE COLORED TOYS BY PLACING THEM INTO DIFFERENT BUCKETS!

THIS IS A GREAT WAY TO HELP YOUR CHILD LEARN AND HAVE FUN IN THE TUB!

THIS IS A GOOD PLACE TO USE FOAM LETTERS!!

